#### Regional modeling of ocean-atmosphere interaction: from tropics to mid-latitude

#### Hyodae Seo Physical Oceanography Department Woods Hole Oceanographic Institution

RIAM, Kyushu University May 21, 2012

#### Subpolar front

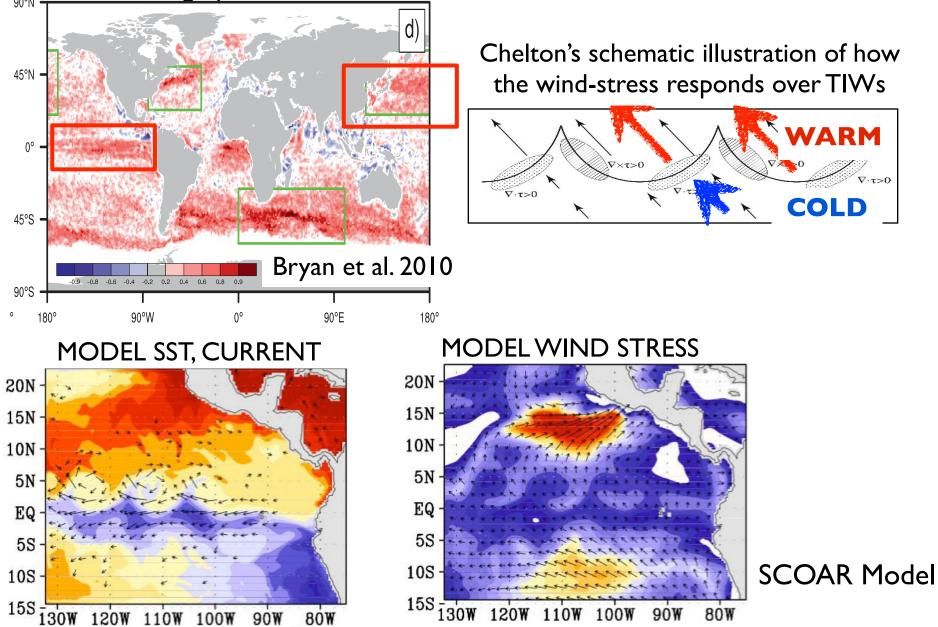
#### Tropical Instability Waves

4

Global SST from AMSR-E on June 1, 2003 http://aqua.nasa.gov/highlight.php

#### TIW High-frequency air-sea interactions

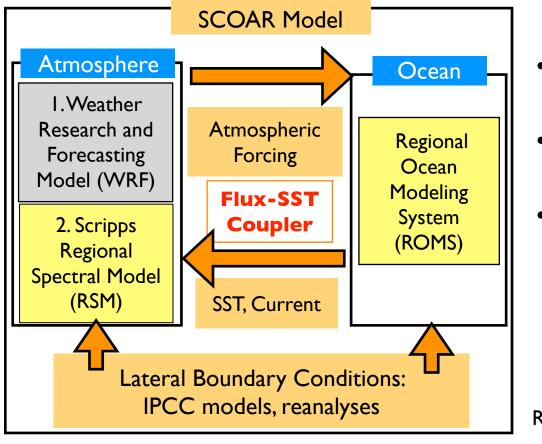
Correlation of high-pass filtered wind and SST



#### Motivation

- Small-scale oceanic processes (heat transport, mesocaele eddies, airsea interactions) influence the atmosphere and climate through the impact on SST.
- The mechanisms for ocean-to-atmosphere forcing however significantly vary depending on the overlying large-scale circulation regimes, requiring a regional approach in climate modeling.
- Today, I will discuss how the oceanic processes would influence the regional atmosphere over the two regions.
  - Part I: Tropical Instability Waves in the Eq. Atlantic
  - Part II: East/Japan Sea SSTs

#### Scripps Coupled Ocean-Atmosphere Regional (SCOAR) Model



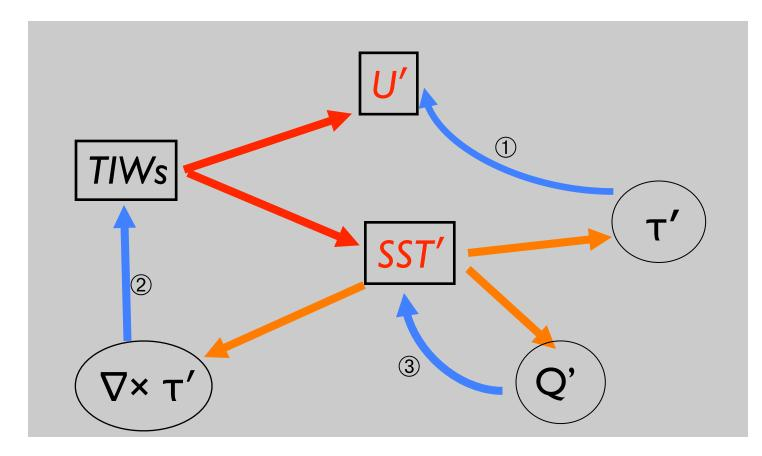
- Higher model resolution BOTH in the ocean and atmosphere.
- An input-output-based coupler and sequential coupling
- Greater portability and applicability

Seo, Miller and Roads, 2007: The Scripps Coupled Ocean-Atmosphere Regional (SCOAR) model, with applications in the eastern Pacific sector. *Journal of Climate* 

- Understanding the physical processes behind small-scale and large-scale climate dynamics
- Assess the regional aspects of global climate variability and change

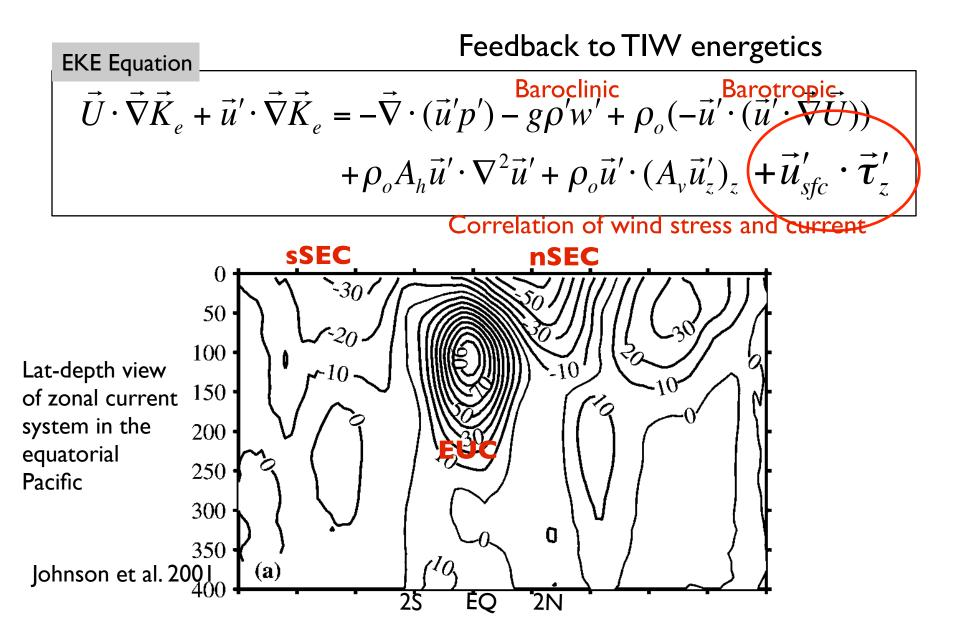
#### Part I:TIWs-air-sea interaction

High-frequency TIW-atmosphere coupling processes to be studied

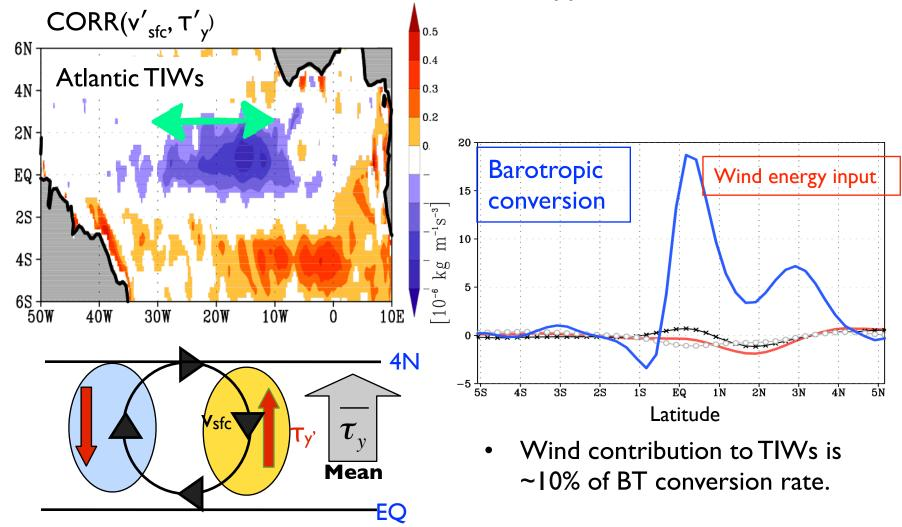


- 1 Coupling of wind and current?
- <sup>(2)</sup> Feedback of wind stress curls to TIW energetics?
- ③ Atmospheric heat flux response to TIWs?

#### ① Energetics of TIWs: Eddy kinetic energy budget

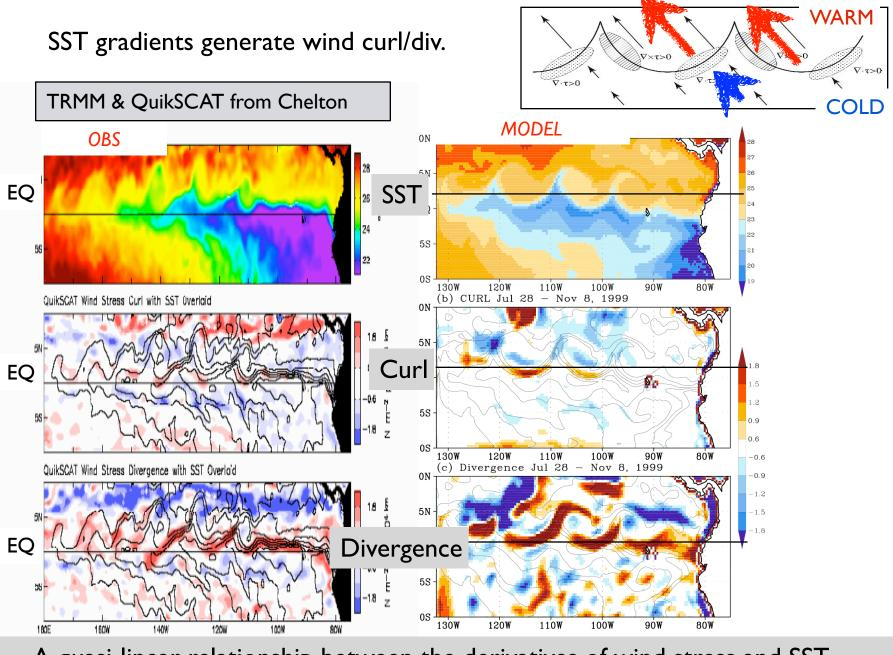


Anomalies in current and wind stress are opposite in direction.



- Wind and current are negatively • correlated.
- Wind-current coupling → energy sink Averages: 30W-10W, 1999-2004, 0-150 m

# (2) Modification of wind stress curl by SST gradients:



A quasi-linear relationship between the derivatives of wind stress and SST. Curls tend to be largest on the equator!

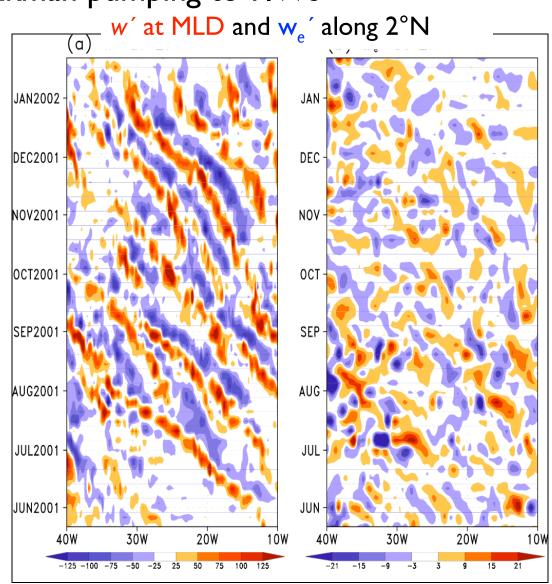
#### Feedback of perturbation Ekman pumping to TIWs

Perturbation Ekman pumping velocity ( $w_e'$ ) and perturbation vertical velocity (w') of **-gp'w'**.

Overall,  $w_e'$  is much weaker than w'.

Caveat: Difficult to estimate Ekman pumping near the equator.

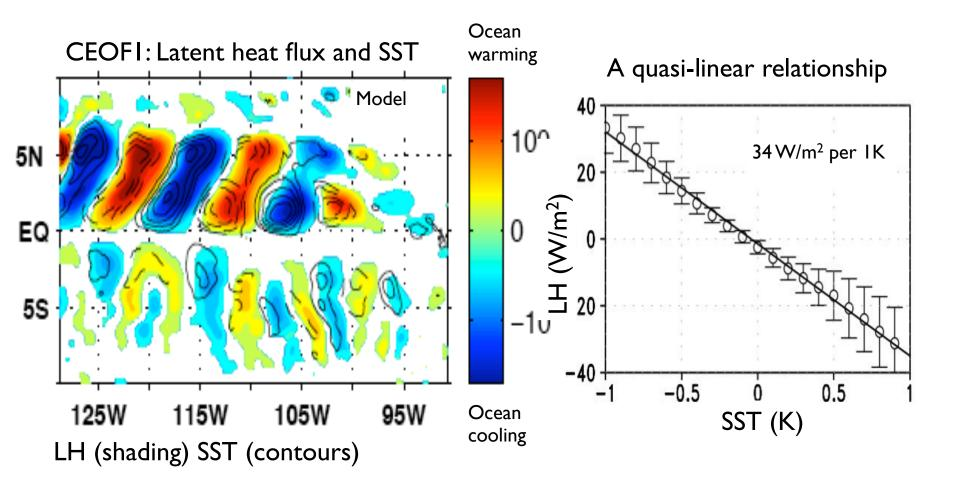
In other regions away from the equator effect, this may affect the evolution of mesoscale eddies. (e.g., Chelton et al. 2007, Spall 2007, Seo et al. 2007, 2008 etc)



Unit: 10<sup>-6</sup>m/s, Zonally highpass filtered, and averaged over 30W-10W

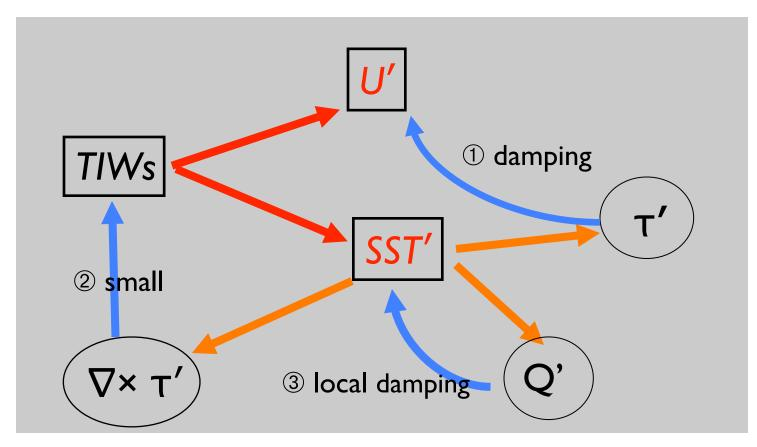
#### ③ Response and feedback of heat flux

#### Turbulent heat flux response to TIWs



Instantaneous damping of local SST anomalies by perturbation heat flux

A summary for Part I: High-frequency TIW-atmosphere coupling

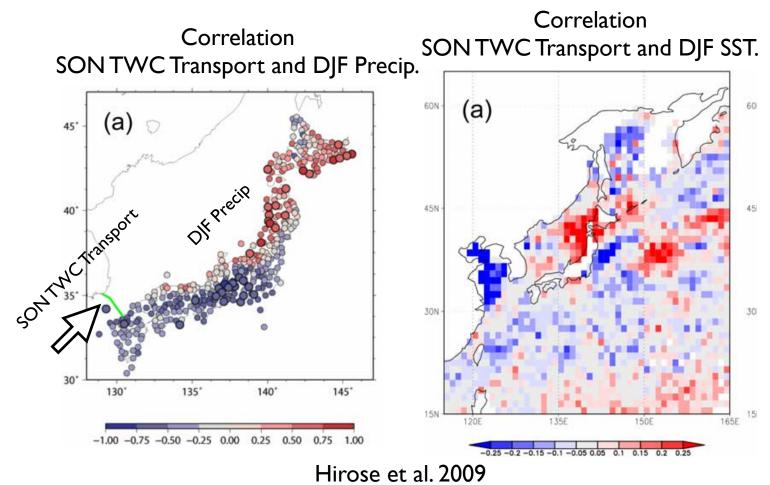


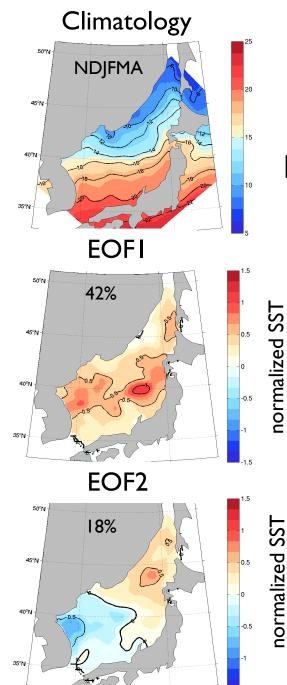
① Wind response damps TIW-current: Small but significant damping

- 2 Negligible contribution at 2N (difficult to estimate near the equator)
- ③ Damping of local SST (but small rectification to large-scale SST)

Part II: Role of the East/Japan Sea SST in the regional weather and the downstream circulation Winter SST variability in the East Asian Marginal Seas is important for regional weather variability.

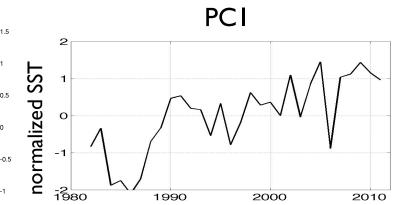
In the East/Japan Sea, the ocean heat transport by the Tsushima Warm Current is known to impact the wintertime SST, hence the air-mass modification and precipitation.





Dominant modes of the wintertime SST variability

Data: NOAA OI SST 25 km, Daily, 1982-2010



PC2

2000

2010

1990

2

1

0

-1

 $\frac{12}{1980}$ 

- Warming along the subpolar front with the mesoscale eddies
- Interannual Ist
   CEOF in Minobe
   (2004)

 Dipolar pattern in SST anomalies across the subpolar front

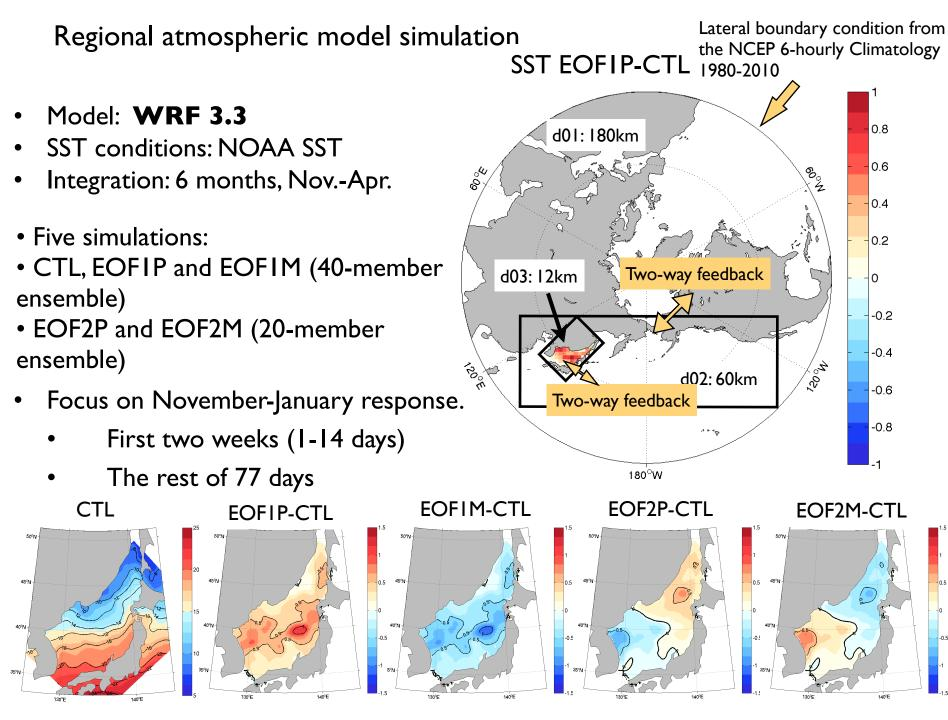
≈ Decadal 1st
 CEOF in Minobe
 (2004)

Main question

How do these two types of SST anomalies patterns

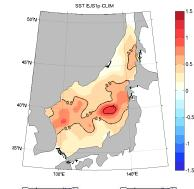
I) Basin-wide warming and cooling2) Northeast/southwest dipolar warming/cooling

would impact the regional and large-scale circulation patterns?



## I. Response to different time-scale and ensemble averaging

#### The deterministic SLP response to the diabatic forcing: **I - I 4 days**







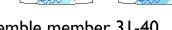














Ensemble member 11-20







[mb]

5









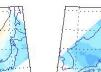
Ensemble member 21-30

**EOFIP-CTL** 

Ensemble member 1-10



-5



-3

-4

-2



-1



0



1

















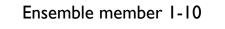
2

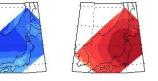


3

4

#### The quasi-equilibrium SLP response is chaotic. **I5-91 days** EOFIP-CTL

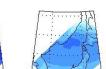






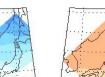


Ensemble member 21-30

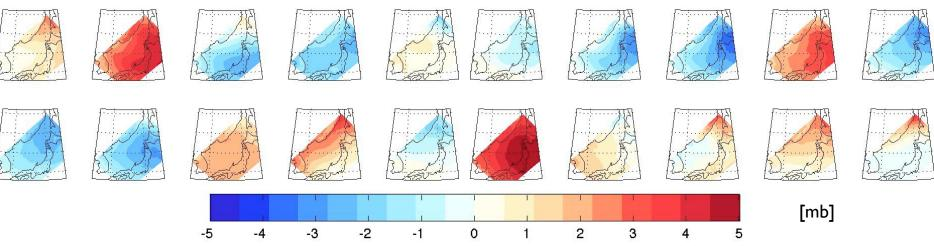






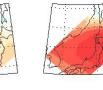


Ensemble member 31-40



This chaotic response in SLP despite the prescribed diabatic forcing due to the change in largescale circulation.

Ensemble member 11-20





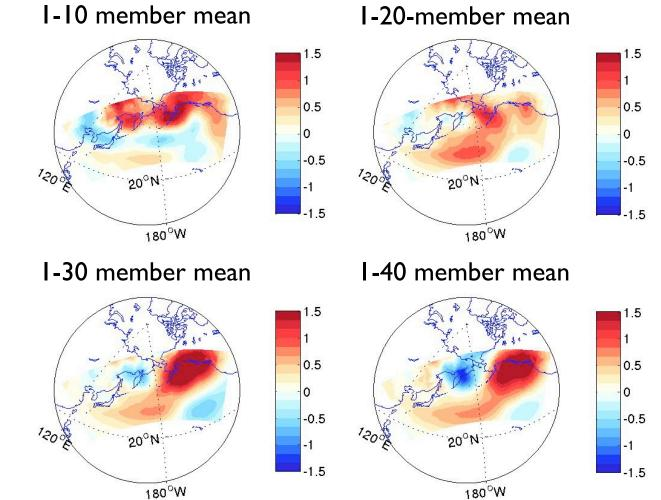


SST EJS1p-CLIM





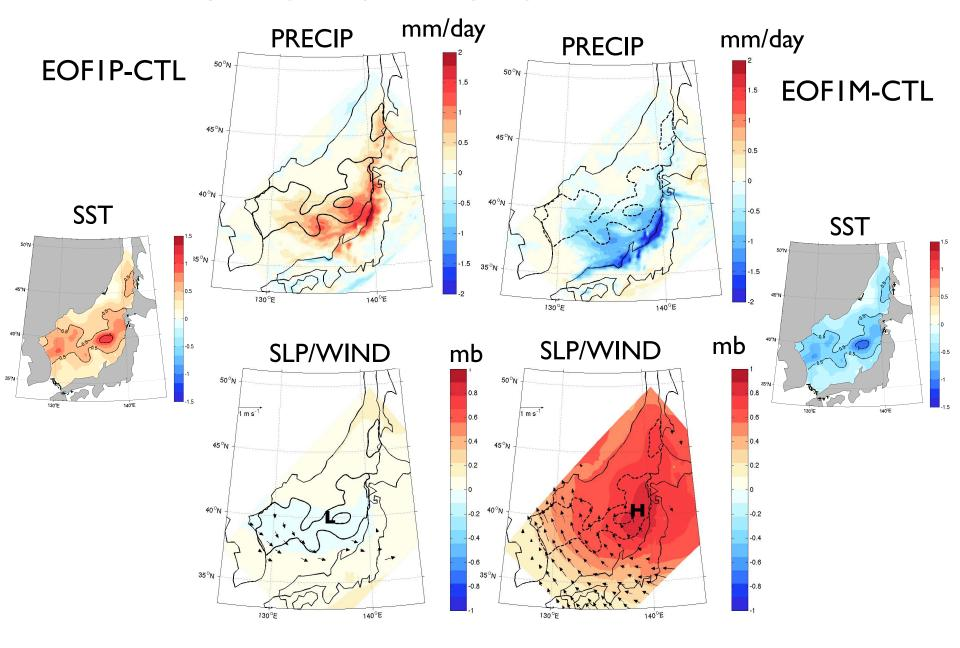
Sensitive to different number of ensemble averaging **15-91 day** EOFIP-CTL



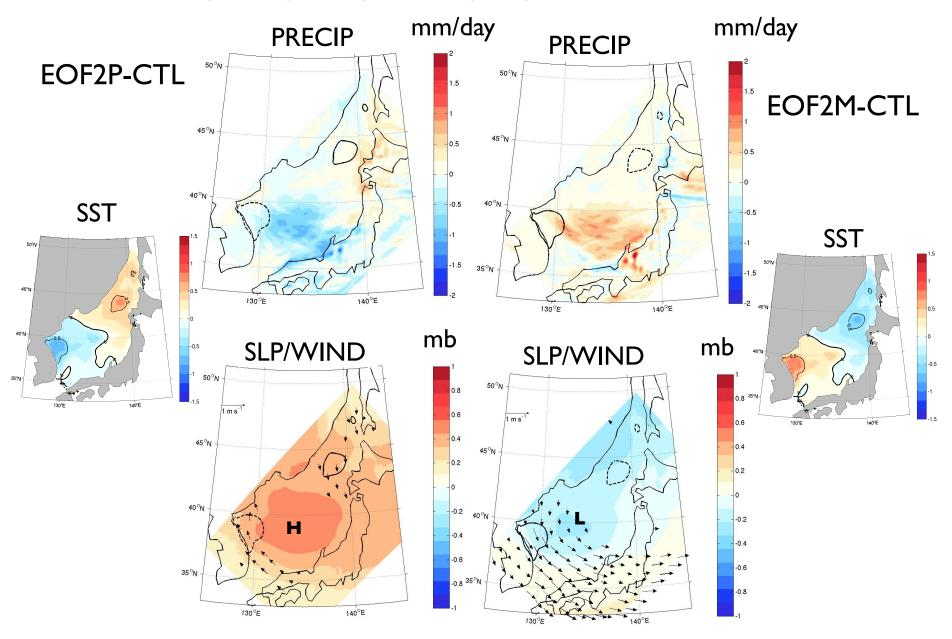
While 40-member ensemble average is not sufficient, some robust SLP responses begin to emerge in the downstream as more ensemble members are used for averaging.

2. Local responses Precipitation and circulation in NDJ (15-91 day)

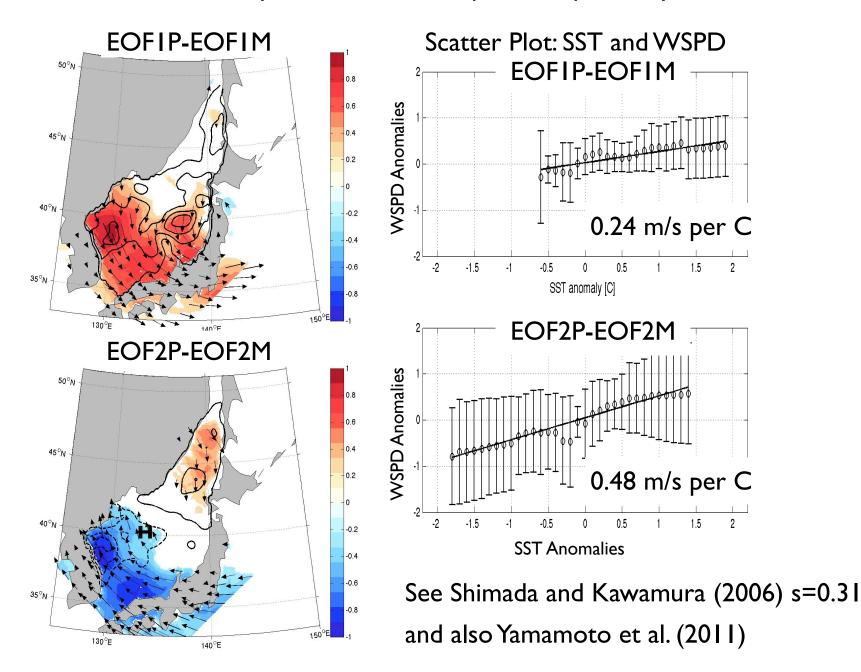
15-91 day averaged responses in precipitation, SLP, and surface wind



15-91 day averaged responses in precipitation, SLP, and surface wind

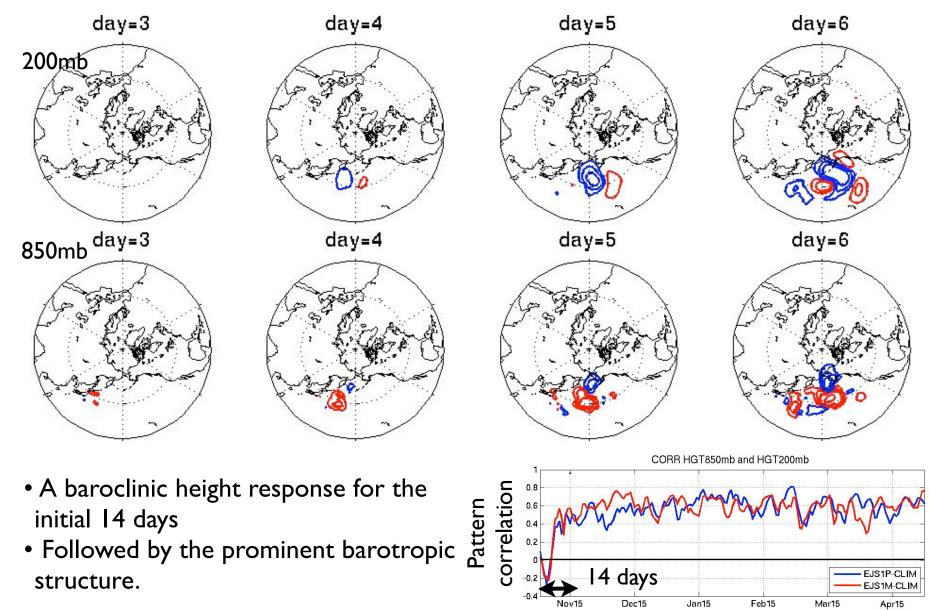


Patterns in anomaly of SST and wind speed are positively correlated.



# 3. Downstream responses in atmospheric circulation

### Baroclinic evolution to the SST anomalies in EJS during the first 6-days EOFIP-CTL

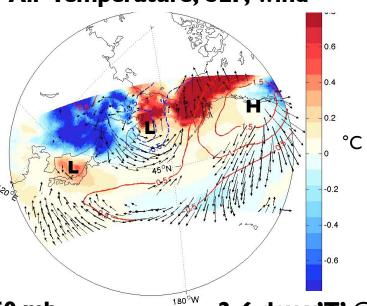


### Responses in baroclinicity and downstream storm track EOFIP-CLIM

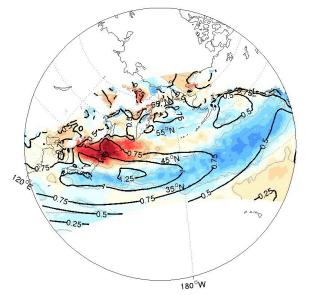
#### Air Temperature, SLP, wind


- Low centered over the Kamchatka Peninsula.
- High in the Pacific NW.
- Low-level baroclincitiy is enhanced in the northern EJS with the EOFIP pattern.

#### Eady Growth Rate $\sigma_E @ 850 \text{ mb}$

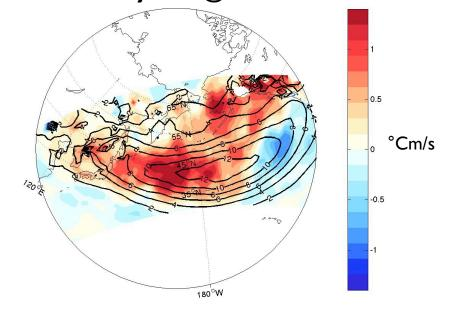


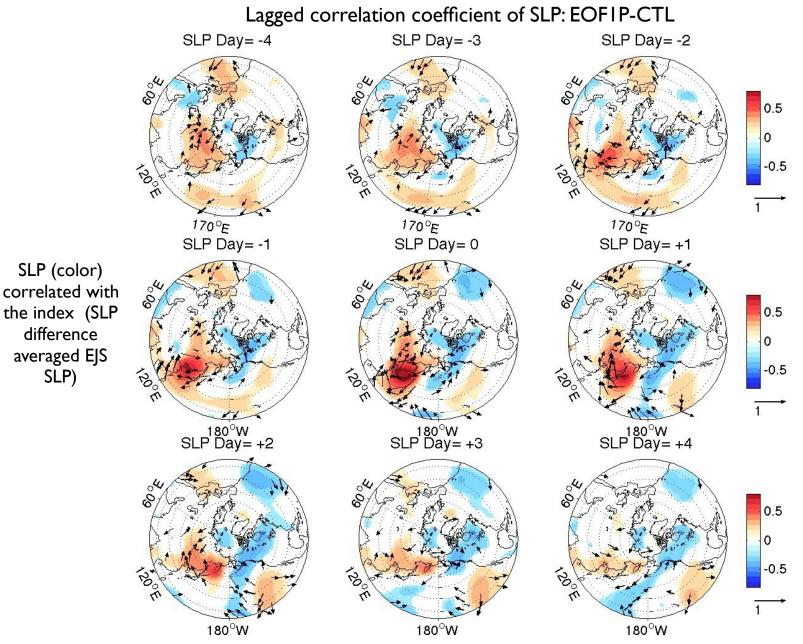
Northward heat transport by synoptic eddies is enhanced in the W. Pac and shifted northward in the E. Pac.





<sup>~</sup> 2-6 day v'T' @ 850 mb





Significant low and upper level ridges originate from Siberian High, passing over the marginal seas towards the Okhotsk Sea. Propagation of wave trains eastward and poleward.

#### Summary: Part II

- Two dominant modes of wintertime SST variability produce differing SLP responses during the periods of initial adjustment and quasi-equilibrium.
  - An initial deterministic and baroclinic response to a diabatic forcing
  - A quasi-equilibrium chaotic circulation response with an equivalent barotropic vertical stricture.
    - Some robust response can be identified after 40-member averaging, but it is uncertain as to the optimal number of ensemble.
  - Precipitation response is largely symmetric with respect to the polarity of prescribed SST anomalies.
    - Vertical mixing mechanism over warm/cold SST appears to modulate the location of SLP extrema, especially with EJS2P and EJS2M.
- EJSIP (warm basin-wide SST anomaly) enhances the low-level baroclinicity north of the EJS, I
  - Leading to a strengthened storm track variability with a northward shift downstream.